CARMEL CONVENT SCHOOL SESSION 2025-26 SUMMER VACATION HOLIDAY HOMEWORK CLASS-1

<u>Dear Parents</u>

Let's try something amazing this vacation:

- Encourage your child to converse in English
- Teach your child a new activity (ART, DANCE, SPORT)
- Help your child revise every work done so far.

<u>Dear Children</u>

Holidays are a well deserved opportunity to relax and rewind my indulging in activities that are pleasurable at the same time educative. It is a sincere request to all to complete holiday assignment on time. Engage yourself whole heartedly as you will learn a lot through it.



GUIDELINESFOR HOLIDAYS HOMEWORK:

Revise all the syllabus done in the class.

Homework should be done in separate three in one note boo

GUIDELINES

Hand written work should be appreciated.

HERE ARE FEW TIPS FOR YOU TO FOLLOW:

- Get up early in the morning and pray.
- Keep your room clean and well organized.
- Assign a permanent place and work time.
- Play indoor games.
- Help your mother .Do small household work like dusting, serving, watering plants and so on.

ENGLISH ACTIVITY

- . Make a collage of your family members on an A-4 size sheet. And write the type of family on the top of the collage.
- 2. Read one page of any storybook you like.
- 3. Find two words from the book and make small sentences.
- 4. Write three lines daily in a four line notebook to improve handwriting and increase writing speed.

<u>EVS</u>

ACTIVITY

- 1. Make hand puppets representing your family. Use material of your choice.
- 2. Make a paper house and represent different rooms. (visit you tube: house vocabulary)

Read and learn all the chapters done in the class.

<u>MATHS</u> ACTIVITY

- 1. Make a card on the topic Independence Day. (Page153) following the instructions of Diwali Card.
- 2. Make a greeting card with 5 sums each of addition and subtraction daily.
- 3. Do 10 problem sums each of addition and subtraction.
- 4. Do 4 mental sums daily.
- 5. Learn tables 2 to 6.

<u>HINDI</u> <u>ACTIVITY</u>

Make a creative chart representing Days of Week.

- 1. Write three lines daily in a Hindi notebook to improve hand writing and increase writing speed.
- 2. Write 10 words of all the matras done in the class.
- 3. Write five sentences on MERI MAA.

<u>G.K</u> Draw a flag, color it, write the significance of the colors and learn whatever

done in the class.

ART: 1).DO COLOURS: Page 9,13,17,25,33,37,38,40,45 and 46

Music: Paste and label any ten pictures of music instruments.

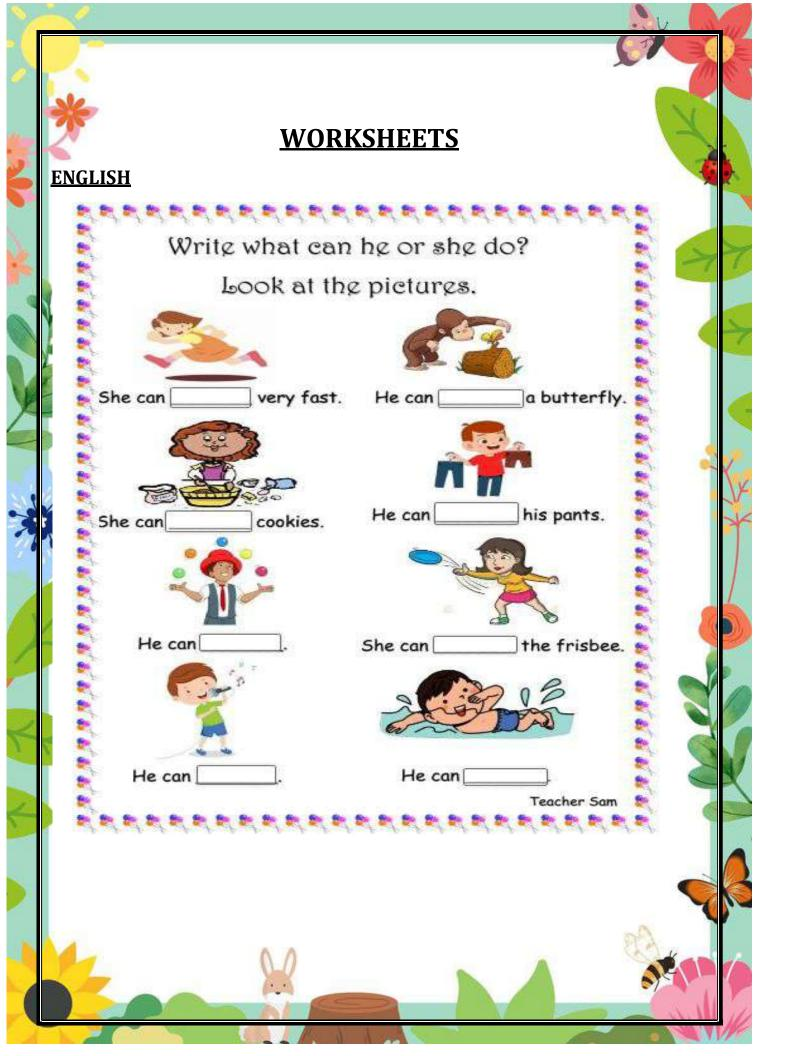
Games: Do regular yoga asana like tree pose, tad asana, triangle pose, cobra and

Banana pose. Draw or paste 5 pictures of yoga asana and healthy food on A4

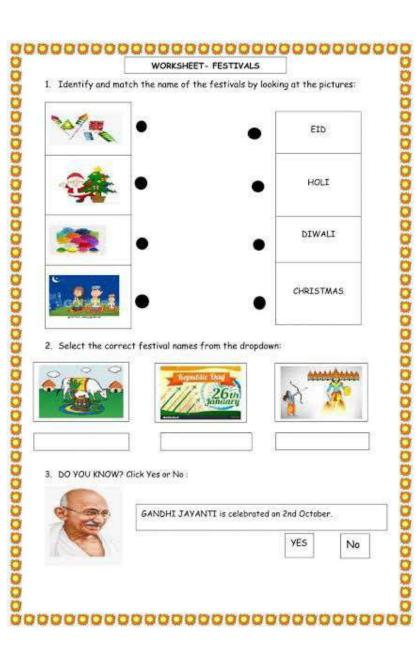
sheet and write 3 lines on it.

<u>Kindly Note:</u>

- 1. Please do the practice work in a three in one notebook.
- 2. Do the activities on A-4 size sheet.
- 3. Practice reading Hindi and English
- 4. All the work should be hand written.
- 5. Compile all the works in separate file according to the subject teachers.



EVS WORKSHEET 1
















WORKSHEET 2

1. Match the festivals to their pictures-









. .










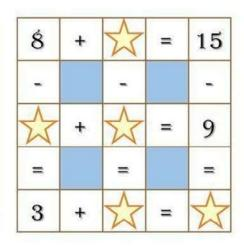


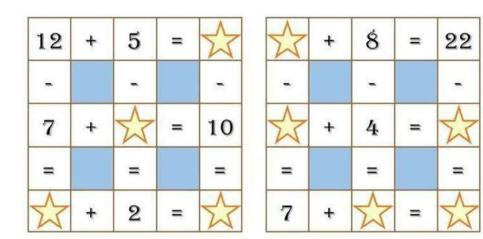





Find the missing numbers!

4 10 + = + --4 1 -= = = = 2 7 + =









WORKSHEET2

Addition grid Maths worksheets from urbrainy.com



Try filling in these addition grids. I have done some of the first one for you.

+	2	3	5
1	3	4	6
3	5		
4			

+	1	4	6
2			
4			
5			

+	1	3	4
1			
3			
5			

+	1	3	4
1			
3			
5			

+	2	4	6
3			
4			
6			

+	3	4	5
3			
4			
5			

+	2	5	7
3			
5			
8			







Holiday Home work - Computer

<u>Std. - I</u>

1. Label and color different parts of computer:





