# CARMEL CONVENT SCHOOL KUNJWANI JAMMU



Class: 2<sup>nd</sup>A/B

Session: 2025-2026
HOLIDAY HOMEWORK

Summer holidays are a great time to learn new things. It's a time to have fun creative and invent.

Please take note of the following suggestions.

- Encourage your child to converse in English.
- Make a proper timetable and follow it daily.
- Encourage your child to watch informative programmes on T.V
- Encourage your child to draw, colour, cut and paste. This will improve their creativity!
- Help them revise all the concepts done so far.
- Parents are requested to only guide their children while doing their assignments.

## English

- 1. Read daily one page of any story book you like.
  - 2. Do one page day in your cursive writing book.
  - 3. Project: Draw or make a nest of a bird and write the name of the bird on a sheet of chart paper (half). Find out where it lives. What colours are its eggs? What does it eat?
    - Paragraph- Write a paragraph on "How you spend your summer vacation".

#### **English Worksheet**

## **COMMON AND PROPER NOUNS**

Tick (√) the correct answer. Fill in the blanks with suitable nouns (common/ proper) given below.

## Example: a) A famous movie. Titanic is named after a ship. Titan Titanic Titanium b) The sun is as hot as fire. fire hot water glowing 1) We celebrate Christmas in \_\_\_ November January December The sky is \_\_\_\_\_. black brown blue 3) The mall is opened on \_\_\_\_\_ a holiday. Monday Sunday Friday 4) A \_\_\_\_\_ works in a hospital. doctor teacher potter

## MamaLovePrint - English Worksheets Have / Has







### FILL IN THE BLANK

- 1 She \_\_\_\_ a baby brother.
- 2 They \_\_\_\_ pink dresses.
- 3 He \_\_\_\_\_ a yellow bike.
- 4 We \_\_\_\_ a good teacher.
- 5 I \_\_\_\_ a big family.
- 6 You \_\_\_\_ a pretty jacket.
- 7 It \_\_\_\_ a dog house.

# Reading Comprehension / Unseen Passage

Read the short passage and answer the questions.

## **Butterfly on a Petal**

Mia went to the park outside her house. In the park, she saw a very pretty butterfly. The butterfly was blue and yellow in colour. It was sitting on a white petal.

Soon she saw that there were four more butterflies. One other butterfly was black and white. When she went to touch this butterfly, it flew away. This made Mia jump a little. The butterfly went and sat under a tree. Mia ran down to the tree, but by then it was gone. She tried to follow it, but couldn't find it again.

Mia soon left for home. When she reached her house, she was surprised to see the butterfly sitting by her window. This got a smile on her face.

### Answer the following questions:

- 1. What were the colours of the butterflies?
- 2. What happened when she went to touch the butterfly?
- Where did the butterfly go and sit?
- 4. Why was Mia surprised?



- Activity- Make a badge. Cut out a circle from a piece of cardboard. Cover it with a colour paper. Write 'God Is One' on the circle, Decorate it with glitter.
- On A4 size sheet write a poem 'God Loves Us All' .in a very decorative way. And also learn it.
- Project- Make a model of Kaccha or pucca house with the help of cardboard or thermocoal sheets.

#### Worksheet

5<sup>th</sup>June is World Environment Day. Make it special !!!! Look around you.....What do you see?

Boxes, newspapers, jars and bins old magazines and cartons, old laces and buttons. Remember to use colour and paints too, then work your magic hands and create something new!!

Why waste when you have magic in your hands?

Make Best out of Waste!!








Name:	Grade:	_ No.:
Directions: A. Use the words to com	plete the sentenc	ces.
alive living non	-living food	
1. People, plants and animals are	thir	ıgs.
2. Non-living things are not		
3. All living things need air, wate	r, shelter and _	
4. A thing cannot br	reathe and grow.	
Directions: B. Is it living or non – living	2? Select the com	ect answer.
living non-living living non-living	200	non-living

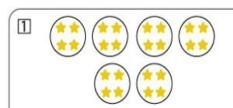
## **MATHS**

• Activity- Take a lady finger and ask Mummy to cut it into two pieces. Dip the two pieces in different colours.



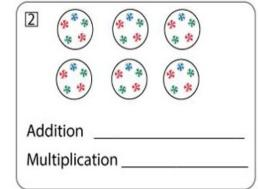
	_					Demi	1		Figit	No.:	_		
			RAC	The state of the s	t (TH				VITH	BOI	RRO	WIN	G
	н	T	0			н	T	0			н	T	0
	8	2	6			5	5	6			7	8	8
	8	1	7		-	5	4	8	4		4	q	q
							6	K					H
	н	т	0		e	н	Т	0			н	Т	C
	2	3	1			5	3	5			6	7	7
-	0	4	2		-	2	7	q			6	5	8
		1	4										H
	н	T	0			Н	T	0			н	T	0
	1	3	2			2	3	4			9	1	1
2	10	2	q		-	2	2	q		-	9	0	8

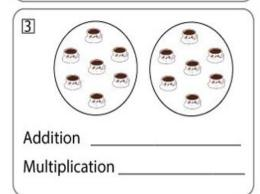
## MULTIPLICATION FOR REPEATED ADDITION

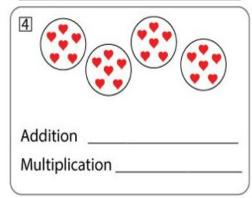


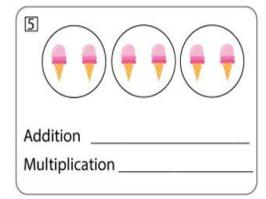
Addition 4+4+4+4+4+4=24

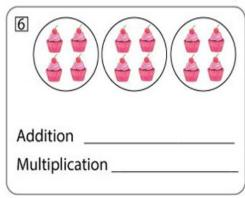
Multiplication  $6 \times 4 = 24$ 

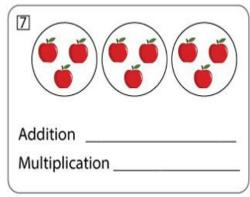


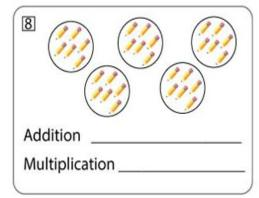












# एक से अनेक

नीचे दि	Ġ.	गए शब्दों व	हो एक र	1.3	निक करो।
साड़ी		***********	लड़का		
किताब	•		आदमी	-	
			-		
संतरा	•		नौकर	٠	
आम	-		नियम	•	
राजा			नाखून		
रानी	-	**********	औरत	•	***********
सब्जी			पॅसित		

शादी

खिलौना

# समानार्थी शब्द

नीचे दिए गए शब्दों के समान अर्थ वाले शब्द लिखो।

पानी - .....

हवा - .....

सूरज - .....

पहाड़ - .....

घर - .....

राजा - .....

रात - .....

आसमान - .....

औरत - .....

सुबह - .....

शाम - .....



## चित्र लेखन

चित्र के अनुसार कहानी का शीर्षक और कहानी लिखे:



### COMPUTER

 Make a chart on the topic "Parts of computer" in a creative way

#### **ART AND CRAFT**

- Photo frame
- Wall hanging
   Material used- Cardboard and any waste material

Let's create some happy memories!!

• Make NimbuPani (Lemonade) for your family.

Do not forget to click pictures. Paste them on A4 size sheet and write the ingredients and the recipe.

- Prepare a tasty and healthy fruit chart with the help of a family member.
- Water the plants house around your house

### **GAMES**

- Do regular Yoga Asana like Tree Pose, Tad asana, Triangle Pose, Cobra Pose and Banana Pose.
- Draw or paste 5 pictures of Yoga Asana and Healthy Food on A4 sheet and write 3 lines on it.

#### **Music**

- . Paste the five pictures of Indian musical instruments.
- . Learn and write National Anthem and patriotic song in music notebook.

#### Note-

- Revise the entire syllabus done in the class.
- Do all the practice work in 3 in 1 notebook
- Do the activities on A4 size sheet only.
- All the work should be handwritten.

